

M12 female 0° A-cod. with cable Lite

PUR 5x0.34 bk UL/CSA+drag ch. 1,5m

Female straight

M12, 5-pole


7005 - plastic hexagonal screw (M12 Lite)


Plastic housings with good resistance against chemicals and oils.

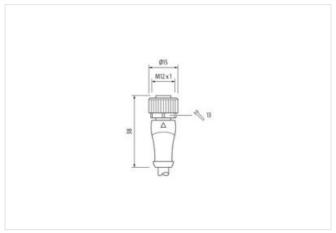
The resistance to aggressive media should be individually tested for your application. Further details on request. Further cable lengths on request.

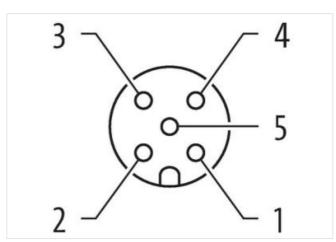
Link to Product

Illustration









Product may differ from Image





Cable length	1,5 m
Side 1	
Tightening torque	0,6 Nm



stay connected

M12 x 1 10 mm A SW13 IP65, IP66K, IP67 27279218 27279218 27279218 27279218 27279218 27260311 27060311 27060311 EC001855 85444290 4065909069820 1 125 V
A SW13 IP65, IP66K, IP67 27279218 27279218 27279218 27279218 27060311 27060311 27060311 EC001855 85444290 4065909069820 1
SW13 IP65, IP66K, IP67 27279218 27279218 27279218 27279218 27060311 27060311 27060311 EC001855 85444290 4065909069820 1
IP65, IP66K, IP67 27279218 27279218 27279218 27060311 27060311 27060311 EC001855 85444290 4065909069820 1
27279218 27279218 27279218 27279218 27060311 27060311 27060311 27060311 EC001855 85444290 4065909069820 1
27279218 27279218 27260311 27060311 27060311 27060311 EC001855 85444290 4065909069820 1
27279218 27279218 27260311 27060311 27060311 27060311 EC001855 85444290 4065909069820 1
27279218 27060311 27060311 27060311 27060311 EC001855 85444290 4065909069820 1
27279218 27060311 27060311 27060311 27060311 EC001855 85444290 4065909069820 1
27060311 27060311 27060311 27060311 EC001855 85444290 4065909069820 1
27060311 27060311 27060311 EC001855 85444290 4065909069820 1
27060311 EC001855 85444290 4065909069820 1
27060311 EC001855 85444290 4065909069820 1
EC001855 85444290 4065909069820 1
85444290 4065909069820 1 125 V
4065909069820 1 125 V
1 125 V
125 V
125 V
ILU V
30 V
30 V
4 A
3
1,5 kV
nun.
PUR
PA
inserted, screwed, Shaking protection
-25 °C
85 °C
depending on cable quality
Protect the connectors by suitable measures from mechanical loads, e.g. by the usage of cable ties.
Attention: Observe the permissible bending radii when laying cables, as the IP protection class can be endangered by excessive bending forces.
DIN EN 61076 2 101 (M12)
DIN EN 61076-2-101 (M12)
635
3
black
cURus

The information in this Product-PDF has been compiled with the utmost care. Liability for the correctness completeness and topicality of the information is restricted to gross negligence. Version: 2024-05-19



Stranding	5 wires around Core filler twisted
Filler	yes
wire arrangement	brown, black, blue, white, green-yellow
Cable weigth	41,8 g/m
Material jacket	PUR
Shore hardness jacket	90 ± 5 Shore A
Freedom from ingredients (jacket)	lead-free, cadmium-free, CFC-free, halogen-free, silicone-free
Outer-diameter (jacket)	4,8 mm
Tolerance outer diameter (sheath)	± 5 %
Material wire insulation	PP
Amount wires	5
Outer diameter insulation	1,25 mm
Outer diameter tolerance core insulation	± 5 %
Shore hardness wire insulation	70 ± 5 Shore D
Ingredient freeness wire insulation	lead-free, cadmium-free, CFC-free, halogen-free, silicone-free
Amount strands (wire)	42
Diameter of single wires	0,1 mm
Conductor crosssection (wire)	0,34 mm ²
Material conductor wire	Stranded copper wire, bare
Conductor type (wire)	strand class 6
Traversing distance (C-track)	10 m @ 25 °C horizontal
Nominal voltage AC max.	300 V
Current load capacity (standard)	to DIN VDE 0298-4
Current load capacity min. wire	4,5 A
Electrical resistance line constant wire	57 Ω/km @ 20 °C
AC withstand voltage (wire - wire)	2,5 kV @ 60 s
Power frequency withstand voltage (wire - jacket)	2,5 kV @ 60 s
Min. operating temperature (static)	-40 °C
Max. operating temperature (fixed)	80 °C / 90 °C @ 10000 h Operation
Operating temperature min. (dynamic)	-25 °C
Operating temperature max. (dynamic)	80 °C / 90 °C @ 10000 h Operation
UV resistance	DIN EN ISO 4892-2 A
Flame resistance	UL 1581 § 1100 FT2 UL 1581 § 1090 IEC 60332-2-2
chemical resistance	Good, application-related testing
Gasoline resistance	Good, application-related testing
Oil resistance	Good, application-related testing DIN EN 60811-404
Bending radius (fixed)	5 x Outer diameter
Bending radius (dynamic)	10 x Outer diameter
Travel speed (C-track)	10 Mio. @ 25 °C
No. of torsion cycles	2 Mio.
Torsion stress	± 180 °/m
Torsion speed	35 cycles/min