

M12 male recept. A-cod. front F&B Pro

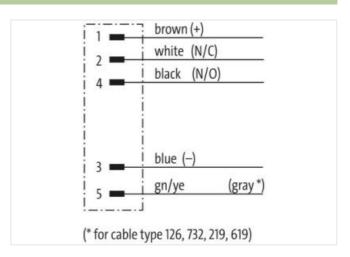
PP-wires 5x0.34 0.5m

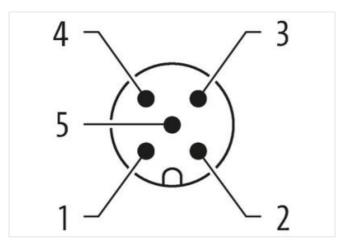
F&B Pro Flange male M12, 5-pole Front mounting Stainless steel 1.4404 (V4A) IP69K Further cable lengths on request.

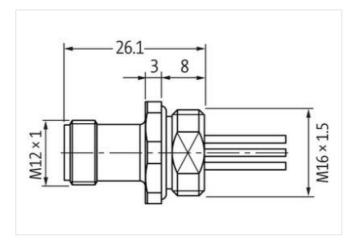
Link to Product

Illustration









Product may differ from Image

Cable length	0,5 m
Side 1	
Tightening torque	0,6 Nm
Family construction form	M12
Thread	M12 x 1
Coding	A
No. of poles	5

The information in this Product-PDF has been compiled with the utmost care.
Liability for the correctness completeness and topicality of the information is restricted to gross negligence. Version: 2024-05-06



stay connected

Commercial data CLASS-6.0 2772/2018 CLASS-6.1 2727/2020 CLASS-7.0 27440103 CCLASS-8.0 27440103 CCLASS-9.0 27440103 CCLASS-10.1 27440103 CCLASS-11.1 27440103 CCLASS-12.0 27440103 CCLASS-12.0 27440103 CCLASS-12.0 12740103 CCLASS-12.0 1740103 CCLASS-12.0 1240103 CCLASS-12.0 <th>Width across flats</th> <th>SW14</th>	Width across flats	SW14
Commercial data CLASS-6.0 2772/2018 CLASS-6.1 2727/2020 CLASS-7.0 27440103 CCLASS-8.0 27440103 CCLASS-9.0 27440103 CCLASS-10.1 27440103 CCLASS-11.1 27440103 CCLASS-12.0 27440103 CCLASS-12.0 27440103 CCLASS-12.0 12740103 CCLASS-12.0 1740103 CCLASS-12.0 1240103 CCLASS-12.0 <td>Degree of protection (EN IEC 60529)</td> <td>IP67, IP69K</td>	Degree of protection (EN IEC 60529)	IP67, IP69K
ECUASS 6.1 27278220 ECUASS 7.0 27440103 ECUASS 9.0 27440103 ECUASS 9.0 27440103 ECUASS 9.0 27440103 ECUASS 9.1 1 27440103 ECUASS 9.1	Commercial data	
ECUASS 6.1 27278220 ECUASS 7.0 27440103 ECUASS 9.0 27440103 ECUASS 9.0 27440103 ECUASS 9.0 27440103 ECUASS 9.1 1 27440103 ECUASS 9.1	ECLASS-6.0	27279218
ECLASS 7.0 27440103 ECLASS 8.0 27440103 ECLASS 9.0 27440103 ECLASS 9.1 27440103 ECLAS 9		
ECLASS-8.0 27440103 ECLASS-10.1 27440103 ECLASS-11.1 27440103 ECLASS-11.1 27440103 ECLASS-11.1 27440103 ECLASS-11.1 27440103 ECLASS-11.1 27440103 ETIM 5.0 ECO1855 EURISM-11.1 27440103		
ECLASS-0.0 27440103 ECLASS-10.1 27440103 ECLASS-11.2 27440103 ECLASS-12.0 27440103 ECLASS-12.0 27440103 ECLASS-12.0 ECD01955 Date that Start I number 85444290 STIN 4048879850810 Ackadaging unit 1 Electrical data Supply Operating voltage AG max. 125 V Operating voltage DG max. 125 V Durrent operating per contact max. 4 A Diagnostics Status indication LED Installation Connection Modificional condition protection degree Screwed, mounted Politicional condition protection degree 3 Radied surge voltage 1,5 kV Material group (EC 60664-1) 1 Mochanical data Material data Looking material Stainless steel 1,4404 (V4A) Mochanical data Mounting data Mochanical data Mounting data Mochanical data Mounting callus	ECLASS-8.0	
ECLASS-11.1 27440103 ECLASS-12.0 27440103 ECLASS-12.0 27440103 ETIM-5.0 EC001855 sustoms staff number 85444290 GTIN 4048879850010 Packaging unit 1 Electrical data Supply Operating voltage AC max. 125 V Operating voltage DC max. 125 V Current operating per contact max. 4 A Diagnostics Status indication LED In protection IElectrical Additional Connection Mounting per protection elegree Screwed, mounted Pollution Degree 3 Rated surge voltage Pollution Degree 3 Rated surge voltage 1,5 kV Mechanical data Material data Mechanical data Munting data Mechanical data Munting data Volunting Imperature max. 40° °C Operating Ine	ECLASS-9.0	27440103
ECLASS-12.0 27440103 ETIM-S.0 EC001895 STIM 404887850810 Packaging unit 1 Electrical fall Supply 1 Operating voltage AC max. 125 V Operating voltage DC max. 125 V Current operating per contact max. 4 A Diagnostics Status indication LED Installation Connection M6 x 1.5 Mounting set M6 x 1.5 Device protection Electrical Additional condition protection degree screwed, mounted Pollution Degree 3 Based surge voltage 1.5 kV Marerial group (IEC 60664-1) I Mechanical data Material data Lecking material Mounting method inserted, screwed, Shaking protection Environmental characteristics Climatic Coperating temperature max. Additional condition temperature max. 105 °C Additional condition temperature max. 40 °C Poperating temperature max. 105 °C Additional condition temperature range depending on cable quality Im	ECLASS-10.1	27440103
ETIM-5.0 EC001855 customs sailf number 85444290 STIN 4048679850810 Packaging unit 1 Electrical data Supply Pagerating voltage AC max. Operating voltage AC max. 125 V Operating voltage PC max. 125 V Current operating per contact max. 4 A Diagnostics V Status indication LED no Installation Connection Monthly Status indication Connection Mounting set M16 x 1.5 Device protection Electrical V Additional condition protection degree 3 Readed surge voltage Pollution Degree 3 Rated surge voltage 1,5 kV Machanical data Material data Volving meterial meterial proup (IEC 60684-1) Mounting method inserted, screwed, Shaking protection Environmental characteristics Climatic Climatic Environmental characteristics Climatic Climatic Experiment installation notes 105 °C Note on stan in relief Protect the connectors by suitable measures from mechanical loads, e.g. by the usage of cable	ECLASS-11.1	27440103
Actions Acti	ECLASS-12.0	27440103
TIN 404879850810 Packaging unit 1 Electrical data Supply Operating voltage AC max. 125 V Operating voltage DC max. 125 V Departing voltage DC max. 125 V Device protection LED no no Installation Connection Wounting set M16 x 1.5 Device protection Electrical Additional condition protection degree screwed, mounted screwed, mounted policy of the protection of the pro	ETIM-5.0	EC001855
Packaging unit I 1 Electrical data Supply 1 Operating voltage AC max. 125 V 125 V	customs tariff number	85444290
Perating voltage AC max.	GTIN	4048879850810
Operating voltage AC max. 125 V Operating voltage DC max. 125 V Current operating per contact max. 4 A Diagnostics No. Status indication LED no Installation Connection M16 x 1.5 Mounting set M16 x 1.5 Device protection Electrical Additional condition protection degree Screwed, mounted Screwed, mounted Pollution Degree 3 Rated surge voltage 1,5 kV Material group (IEC 60664-1) I Mechanical data Mounting data Inserted, screwed, Shaking protection Mechanical data Mounting data Inserted, screwed, Shaking protection Environmental characteristics Climatic Inserted, screwed, Shaking protection Environmental characteristics Climatic Volcariting temperature min. 40 °C Operating temperature min. 40 °C Operating temperature max. 105 °C Action of condition temperature range depending on cable quality Important installation notes Attention: Observe the permissible bending radii when laying cables, as the IP protection class can be endangered by excessive bending forces.	Packaging unit	1
Departing voltage DC max. 125 V	Electrical data Supply	
Departing voltage DC max. 125 V		125 V
Current operating per contact max. 4 A Diagnostics Status indication LED no Installation Connection Mounting set M16 x 1.5 Device protection Electrical Additional condition protection degree screwed, mounted Pollution Degree 3 Astead surge voltage 1,5 kV Material group (IEC 60664-1) I Mechanical data Material data Locking material Stainless steel 1.4404 (V4A) Mechanical data Mounting data Mounting method inserted, screwed, Shaking protection Environmental characteristics Climatic Operating temperature min. 40 ° C Operating temperature max. 105 ° C Additional condition temperature range depending on cable quality Important installation notes Note on brain relief Protect the connectors by suitable measures from mechanical loads, e.g. by the usage of cable ties. Attention: Observe the permissible bending radii when laying cables, as the IP protection class can be endangered by excessive bending forces. Label identification 975 wire arrangement brown, white, blue, black, green-yellow Material wire insulation PUR Amount wires 5 % Conductor crosssection (wire) 0,34 mm² Material conductor wire copper stranded wire, tinned Noting voltage AC max. 300 V		-
Diagnostics Status indication LED no Installation Connection Wounding set M16 x 1.5 Mounting set Screwed, mounted Pollution Degree 3 Rated surge voltage 1,5 kV Material group (IEC 60664-1) 1 Cocking material data Material data Cocking material Stainless steel 1.4404 (V4A) Mechanical data Mounting data Mounting method inserted, screwed, Shaking protection Environmental characteristics Climatic Deparating temperature min. 40 °C Operating temperature man. 105 °C Additional condition netwerature range depending on cable quality Important installation notes Note on brain relief Protect the connectors by suitable measures from mechanical loads, e.g. by the usage of cable lies. Attention: Observe the permissible bending radii when laying cables, as the IP protection class can be endangered by excessive bending forces. Installation Cable Cable identification 975 Water air arrangement brown, white, blue, black, green-yellow Material wire insulation PUR Amount wires 5 % Conductor crosssection (wire) 0,34 mm² Waterial worldage AC max. 300 V		
Status indication LED no Installation Connection Mounting set M16 x 1.5 Device protection Electrical Additional condition protection degree screwed, mounted Pollution Depree 3 Rated surge voltage 1,5 kV Meterial group (IEC 60664-1) I Mechanical data Material data Locking material Mechanical data Material data Locking material Mechanical data Munting data Mounting method inserted, screwed, Shaking protection Environmental characteristics Climatic Deparating temperature min40 °C Operating temperature max. 105 °C Additional condition temperature range depending on cable quality Important installation notes Note on strain relief Protect the connectors by suitable measures from mechanical loads, e.g. by the usage of cable ties. Note on bending radius Attention: Observe the permissible bending radii when laying cables, as the IP protection class can be endangered by excessive bending forces. Installation Cable Cable identification 975 wire arrangement brown, white, blue, black, green-yellow Material wire insulation PUR Amount wires 5 Outer diameter insulation 1,3 mm Outer diameter insulation 1,3 mm Outer diameter insulation (wire) 0,34 mm² Meterial conductor wire 0,09per stranded wire, tinned Noman voltage AC max. 300 V		
Installation Connection Mounting set M16 x 1.5 Device protection Electrical Additional condition protection degree screwed, mounted Pollution Degree 3 Rated surge voltage 1,5 kV Material group (IEC 60664-1) I Mechanical data Material data Locking material Stainless steel 1.4404 (V4A) Mechanical data Mounting data Mounting method inserted, screwed, Shaking protection Environmental characteristics Climatic Deparating temperature min40 °C Operating temperature man. 40°C Additional condition temperature and depending on cable quality Important installation notes Note on strain relief Protect the connectors by suitable measures from mechanical loads, e.g. by the usage of cable ties. Attention: Observe the permissible bending radii when laying cables, as the IP protection class can be endangered by excessive bending forces. Installation Cable Cable identification 975 wire arrangement brown, white, blue, black, green-yellow Material wire insulation PUR Amount wires 5 Outer diameter tolerance core insulation ±5 % Conductor crosssection (wire) 0,34 mm² Material conductor wire copper stranded wire, tinned Notingal voltage AC max. 300 V		
Mounting set M16 x 1.5 Device protection Electrical Additional condition protection degree screwed, mounted Pollution Degree 3 Askeld surge voltage 1,5 kV Material group (EC 606641) I Mechanical data Material data Locking material Stainless steel 1.4404 (V4A) Mechanical data Mounting data Mounting method inserted, screwed, Shaking protection Environmental characteristics Climatic Depreating temperature min. 40 °C Depreating temperature max. 105 °C Additional condition temperature range depending on cable quality Important installation notes Note on strain relief Protect the connectors by suitable measures from mechanical loads, e.g. by the usage of cable ties. Attention: Observe the permissible bending radii when laying cables, as the IP protection class can be endangered by excessive bending forces. Installation Cable Cable identification 975 Wire arrangement brown, white, blue, black, green-yellow Material wire insulation 1,3 mm Outer diameter lostrance core insulation 2,34 mm² Material conductor wire copper stranded wire, tinned Note on defining a collegion of the connector o		no
Device protection Electrical Additional condition protection degree screwed, mounted Pollution Degree 3 Rated surge voltage 1,5 kV Material group (IEC 60664-1) 1 Locking material Locking material Stainless steel 1.4404 (V4A) Mechanical data Material data Locking material with stainless steel 1.4404 (V4A) Mechanical data Mounting data Mounting method inserted, screwed, Shaking protection Environmental characteristics Climatic Operating temperature min40 °C Operating temperature max. 105 °C Additional condition temperature range depending on cable quality Important installation notes Note on strain relief Protect the connectors by suitable measures from mechanical loads, e.g. by the usage of cable ties. Attention: Observe the permissible bending radii when laying cables, as the IP protection class can be endangered by excessive bending forces. Installation Cable Cable identification 975 Write arrangement brown, white, blue, black, green-yellow Material wire insulation PUR Armount wires 5 Outer diameter lolerance core insulation 1,3 mm Outer diameter lolerance core insulation 1,3 mm Outer diameter lolerance core insulation 2,5 % Conductor crosssection (wire) 0,34 mm² Material vortage AC max. 300 V	Installation Connection	
Additional condition protection degree screwed, mounted Pollution Degree 3 Rated surge voltage 1,5 kV Material group (IEC 60664-1) 1 Mechanical data Material data Locking material Stainless steel 1,4404 (V4A) Mechanical data Mounting data Mounting method inserted, screwed, Shaking protection Environmental characteristics Climatic Operating temperature min. 40 °C Operating temperature max. 105 °C Additional condition temperature range depending on cable quality Important installation notes Note on strain relief Protect the connectors by suitable measures from mechanical loads, e.g. by the usage of cable ties. Note on bending radius Attention: Observe the permissible bending radii when laying cables, as the IP protection class can be endangered by excessive bending forces. Installation Cable Cable identification 975 Armount wires 5 Outer diameter insulation 1,3 mm Outer diameter insulation PUR Amount wires 5 Conductor crosssection (wire) 0,34 mm² Material verification (wire) 0,34 mm² Material vortage AC max. 300 V	Mounting set	M16 x 1.5
Pollution Degree 3 Rated surge voltage 1,5 kV Material group (IEC 60664-1) 1 Mechanical data Material data Locking material Stainless steel 1.4404 (V4A) Mechanical data Mounting data Mounting method inserted, screwed, Shaking protection Environmental characteristics Climatic Operating temperature min40 °C Operating temperature max. 105 °C Additional condition temperature range depending on cable quality Important installation notes Note on strain relief Protect the connectors by suitable measures from mechanical loads, e.g. by the usage of cable ties. Note on bending radius Attention: Observe the permissible bending radii when laying cables, as the IP protection class can be endangered by excessive bending forces. Installation Cable Cable identification 975 wire arrangement brown, white, blue, black, green-yellow Material wire insulation 1,3 mm Outer diameter louence core insulation ±5 % Conductor crosssection (wire) 0,34 mm² Material voltage AC max. 300 V	Device protection Electrical	
Rated surge voltage 1,5 kV Material group (IEC 60664-1) I Mechanical data Material data Locking material Stainless steel 1.4404 (V4A) Mechanical data Mounting data Mounting method inserted, screwed, Shaking protection Environmental characteristics Climatic Operating temperature min40 °C Operating temperature max. 105 °C Additional condition temperature range depending on cable quality Important installation notes Note on strain relief Protect the connectors by suitable measures from mechanical loads, e.g. by the usage of cable ties. Attention: Observe the permissible bending radii when laying cables, as the IP protection class can be endangered by excessive bending forces. Installation Cable Cable identification 975 wire arrangement brown, white, blue, black, green-yellow Material wire insulation PUR Amount wires 5 Outer diameter insulation 1,3 mm Outer diameter tolerance core insulation 2,34 mm² Material voltage AC max. 300 V	Additional condition protection degree	screwed, mounted
Mechanical data Material data Locking material Locking material Stainless steel 1.4404 (V4A) Mechanical data Mounting data Mounting method Inserted, screwed, Shaking protection Environmental characteristics Climatic Operating temperature min. 40 °C Operating temperature max. 105 °C Additional condition temperature range depending on cable quality Important installation notes Note on strain relief Protect the connectors by suitable measures from mechanical loads, e.g. by the usage of cable ties. Attention: Observe the permissible bending radii when laying cables, as the IP protection class can be endangered by excessive bending forces. Installation Cable Cable identification 975 wire arrangement brown, white, blue, black, green-yellow Material wire insulation PUR Amount wires 5 Outer diameter insulation 1,3 mm Outer diameter tolerance core insulation ± 5 % Conductor crosssection (wire) 0,34 mm² Material conductor wire Nominal voltage AC max. 300 V	Pollution Degree	3
Mechanical data Material data Material data Stainless steel 1.4404 (V4A) Mechanical data Mounting data Mounting data Mounting method inserted, screwed, Shaking protection Environmental characteristics Climatic Coperating temperature min.	Rated surge voltage	1,5 kV
Mechanical data Mounting data Mounting method inserted, screwed, Shaking protection Environmental characteristics Climatic Operating temperature min40 °C Operating temperature max. 105 °C Additional condition temperature range depending on cable quality Important installation notes Note on strain relief Protect the connectors by suitable measures from mechanical loads, e.g. by the usage of cable ties. Attention: Observe the permissible bending radii when laying cables, as the IP protection class can be endangered by excessive bending forces. Installation Cable Cable identification 975 wire arrangement brown, white, blue, black, green-yellow Material wire insulation PUR Amount wires 5 Coulter diameter insulation 1,3 mm Outer diameter tolerance core insulation ± 5 % Conductor crosssection (wire) 0,34 mm² Material conductor wire copper stranded wire, tinned Nominal voltage AC max. 300 V	Material group (IEC 60664-1)	
Mechanical data Mounting data Mounting method inserted, screwed, Shaking protection Environmental characteristics Climatic Operating temperature min40 °C Operating temperature max. 105 °C Additional condition temperature range depending on cable quality Important installation notes Note on strain relief Protect the connectors by suitable measures from mechanical loads, e.g. by the usage of cable ties. Note on bending radius attention: Observe the permissible bending radii when laying cables, as the IP protection class can be endangered by excessive bending forces. Installation Cable Cable identification 975 wire arrangement brown, white, blue, black, green-yellow Material wire insulation PUR Amount wires 5 Outer diameter insulation 1,3 mm Outer diameter tolerance core insulation ± 5 % Conductor crosssection (wire) 0,34 mm² Material conductor wire copper stranded wire, tinned Nominal voltage AC max. 300 V	Mechanical data Material data	
Mounting method inserted, screwed, Shaking protection Environmental characteristics Climatic Operating temperature min40 °C Operating temperature max. 105 °C Additional condition temperature range depending on cable quality Important installation notes Note on strain relief Protect the connectors by suitable measures from mechanical loads, e.g. by the usage of cable ties. Note on bending radius Attention: Observe the permissible bending radii when laying cables, as the IP protection class can be endangered by excessive bending forces. Installation Cable Cable identification 975 wire arrangement brown, white, blue, black, green-yellow Material wire insulation PUR Amount wires 5 Outer diameter insulation 1,3 mm Outer diameter tolerance core insulation ±5 % Conductor crosssection (wire) 0,34 mm² Material conductor wire copper stranded wire, tinned Nominal voltage AC max. 300 V	Locking material	Stainless steel 1.4404 (V4A)
Environmental characteristics Climatic Operating temperature min. Operating temperature max. Additional condition temperature range depending on cable quality Important installation notes Note on strain relief Protect the connectors by suitable measures from mechanical loads, e.g. by the usage of cable ties. Attention: Observe the permissible bending radii when laying cables, as the IP protection class can be endangered by excessive bending forces. Installation Cable Cable identification 975 wire arrangement brown, white, blue, black, green-yellow Material wire insulation PUR Amount wires 5 Outer diameter insulation 1,3 mm Outer diameter tolerance core insulation ± 5 % Conductor crosssection (wire) 0,34 mm² Material conductor wire Nominal voltage AC max. 300 V	Mechanical data Mounting data	
Operating temperature min. -40 °C Operating temperature max. 105 °C Additional condition temperature range depending on cable quality Important installation notes Note on strain relief Protect the connectors by suitable measures from mechanical loads, e.g. by the usage of cable ties. Attention: Observe the permissible bending radii when laying cables, as the IP protection class can be endangered by excessive bending forces. Installation Cable Cable identification 975 wire arrangement brown, white, blue, black, green-yellow Material wire insulation PUR Amount wires 5 Outer diameter insulation 1,3 mm Outer diameter tolerance core insulation ± 5 % Conductor crosssection (wire) 0,34 mm² Material conductor wire copper stranded wire, tinned Nominal voltage AC max. 300 V	Mounting method	inserted, screwed, Shaking protection
Departing temperature max. 105 °C Additional condition temperature range depending on cable quality Important installation notes Note on strain relief Protect the connectors by suitable measures from mechanical loads, e.g. by the usage of cable ties. Attention: Observe the permissible bending radii when laying cables, as the IP protection class can be endangered by excessive bending forces. Installation Cable Cable identification 975 wire arrangement brown, white, blue, black, green-yellow Material wire insulation PUR Amount wires 5 Outer diameter insulation 1,3 mm Outer diameter tolerance core insulation ± 5 % Conductor crosssection (wire) 0,34 mm² Material conductor wire copper stranded wire, tinned Nominal voltage AC max. 300 V	Environmental characteristics Climatic	
Departing temperature max. 105 °C Additional condition temperature range depending on cable quality Important installation notes Note on strain relief Protect the connectors by suitable measures from mechanical loads, e.g. by the usage of cable ties. Attention: Observe the permissible bending radii when laying cables, as the IP protection class can be endangered by excessive bending forces. Installation Cable Cable identification 975 wire arrangement brown, white, blue, black, green-yellow Material wire insulation PUR Amount wires 5 Outer diameter insulation 1,3 mm Outer diameter tolerance core insulation ± 5 % Conductor crosssection (wire) 0,34 mm² Material conductor wire copper stranded wire, tinned Nominal voltage AC max. 300 V	·	-40 °C
Additional condition temperature range depending on cable quality Important installation notes Note on strain relief Protect the connectors by suitable measures from mechanical loads, e.g. by the usage of cable ties. Attention: Observe the permissible bending radii when laying cables, as the IP protection class can be endangered by excessive bending forces. Installation Cable Cable identification 975 wire arrangement brown, white, blue, black, green-yellow Material wire insulation PUR Amount wires 5 Outer diameter insulation 1,3 mm Outer diameter tolerance core insulation ± 5 % Conductor crosssection (wire) 0,34 mm² Material conductor wire copper stranded wire, tinned Nominal voltage AC max. 300 V		
Important installation notes Note on strain relief Protect the connectors by suitable measures from mechanical loads, e.g. by the usage of cable ties. Attention: Observe the permissible bending radii when laying cables, as the IP protection class can be endangered by excessive bending forces. Installation Cable Cable identification 975 wire arrangement brown, white, blue, black, green-yellow Material wire insulation PUR Amount wires 5 Outer diameter insulation 1,3 mm Outer diameter tolerance core insulation ± 5 % Conductor crosssection (wire) 0,34 mm² Material conductor wire copper stranded wire, tinned Nominal voltage AC max. 300 V	Additional condition temperature range	
Note on strain relief Protect the connectors by suitable measures from mechanical loads, e.g. by the usage of cable ties. Attention: Observe the permissible bending radii when laying cables, as the IP protection class can be endangered by excessive bending forces. Installation Cable Cable identification 975 wire arrangement brown, white, blue, black, green-yellow Material wire insulation PUR Amount wires 5 Outer diameter insulation 1,3 mm Outer diameter tolerance core insulation ± 5 % Conductor crosssection (wire) 0,34 mm² Material conductor wire copper stranded wire, tinned Nominal voltage AC max. 300 V		
Attention: Observe the permissible bending radii when laying cables, as the IP protection class can be endangered by excessive bending forces. Installation Cable Cable identification 975 wire arrangement brown, white, blue, black, green-yellow Material wire insulation PUR Amount wires 5 Outer diameter insulation 1,3 mm Outer diameter tolerance core insulation ± 5 % Conductor crosssection (wire) 0,34 mm² Material conductor wire copper stranded wire, tinned Nominal voltage AC max. 300 V	•	Destruction and the boundaries from the boundaries of the second section of the section of the second section of the section of the second section of the section of
endangered by excessive bending forces. Installation Cable Cable identification 975 wire arrangement brown, white, blue, black, green-yellow Material wire insulation PUR Amount wires 5 Outer diameter insulation 1,3 mm Outer diameter tolerance core insulation ± 5 % Conductor crosssection (wire) 0,34 mm² Material conductor wire copper stranded wire, tinned Nominal voltage AC max. 300 V	INOTE OU STAIN TELLET	
Cable identification 975 wire arrangement brown, white, blue, black, green-yellow Material wire insulation PUR Amount wires 5 Outer diameter insulation 1,3 mm Outer diameter tolerance core insulation ± 5 % Conductor crosssection (wire) 0,34 mm² Material conductor wire copper stranded wire, tinned Nominal voltage AC max. 300 V	Note on bending radius	endangered by excessive bending forces.
wire arrangement brown, white, blue, black, green-yellow Material wire insulation PUR Amount wires 5 Outer diameter insulation 1,3 mm Outer diameter tolerance core insulation ±5 % Conductor crosssection (wire) 0,34 mm² Material conductor wire copper stranded wire, tinned Nominal voltage AC max. 300 V	Installation Cable	
Material wire insulation PUR Amount wires 5 Outer diameter insulation 1,3 mm Outer diameter tolerance core insulation ±5 % Conductor crosssection (wire) 0,34 mm² Material conductor wire copper stranded wire, tinned Nominal voltage AC max. 300 V	Cable identification	975
Amount wires 5 Outer diameter insulation 1,3 mm Outer diameter tolerance core insulation ± 5 % Conductor crosssection (wire) 0,34 mm² Material conductor wire copper stranded wire, tinned Nominal voltage AC max. 300 V	wire arrangement	brown, white, blue, black, green-yellow
Outer diameter insulation 1,3 mm Outer diameter tolerance core insulation ±5 % Conductor crosssection (wire) 0,34 mm² Material conductor wire copper stranded wire, tinned Nominal voltage AC max. 300 V	Material wire insulation	PUR
Outer diameter tolerance core insulation ± 5 % Conductor crosssection (wire) 0,34 mm² Material conductor wire copper stranded wire, tinned Nominal voltage AC max. 300 V	Amount wires	5
Conductor crosssection (wire) 0,34 mm² Material conductor wire copper stranded wire, tinned Nominal voltage AC max. 300 V	Outer diameter insulation	1,3 mm
Material conductor wire copper stranded wire, tinned Nominal voltage AC max. 300 V	Outer diameter tolerance core insulation	± 5 %
Nominal voltage AC max. 300 V	Conductor crosssection (wire)	
	Material conductor wire	copper stranded wire, tinned
Electrical resistance line constant wire 58 Ω/km @ 20 °C	Nominal voltage AC max.	300 V
	Electrical resistance line constant wire	58 Ω/km @ 20 °C

The information in this Product-PDF has been compiled with the utmost care. Liability for the correctness completeness and topicality of the information is restricted to gross negligence. Version: 2024-05-06



AC withstand voltage (wire - wire)	1,5 kV
Power frequency withstand voltage (wire - jacket)	1,5 kV
Min. operating temperature (static)	-40 °C
Max. operating temperature (fixed)	90 °C
Operating temperature min. (dynamic)	-25 °C
Operating temperature max. (dynamic)	90 °C
Flame resistance	IEC 60332-2-2 UL 1581 § 1100 FT2 UL 1581 § 1090
chemical resistance	Good, application-related testing
Gasoline resistance	Good, application-related testing
Oil resistance	DIN EN 60811-404 Good, application-related testing
Bending radius (fixed)	5 x Outer diameter